

## 8.Key operation

Power button

Situstion	Touch	Definition	Press
System off	Press( < 2S)	No reaction	
	Press(≥2S)	Power on	
System on	Press once	Shut down	

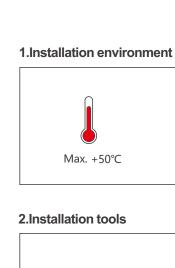
Note: When multiple battery system are used in parallel connection, you only need to press one key of any module to start the system.and also press one key to shut down the battery system.

## 9.Service and contact

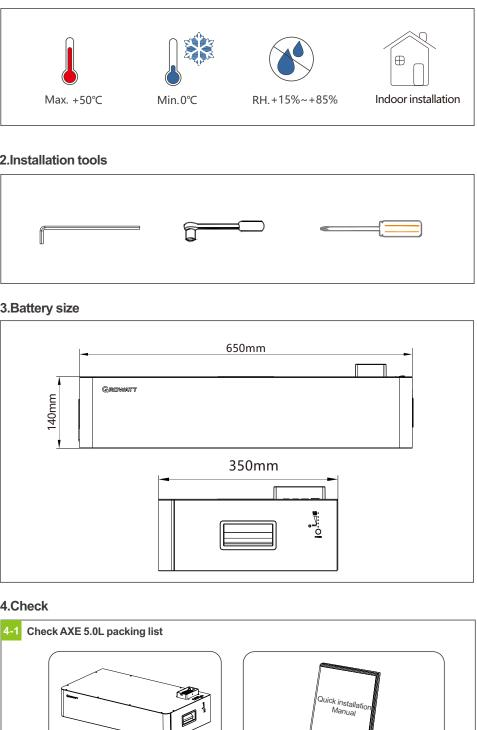
Shenzhen Growatt New Energy CO.,Ltd 4-13/F,Building A,Sino-German,Europe,Industrial Park, Hangcheng Ave,Guxing Community,Xixiang Subdistrict, Bao'an District,shenzhen,China. 🔇 86 0755 2747 1942 😣 service@ginverter.com

W:www.ginverter.com





3.Battery size











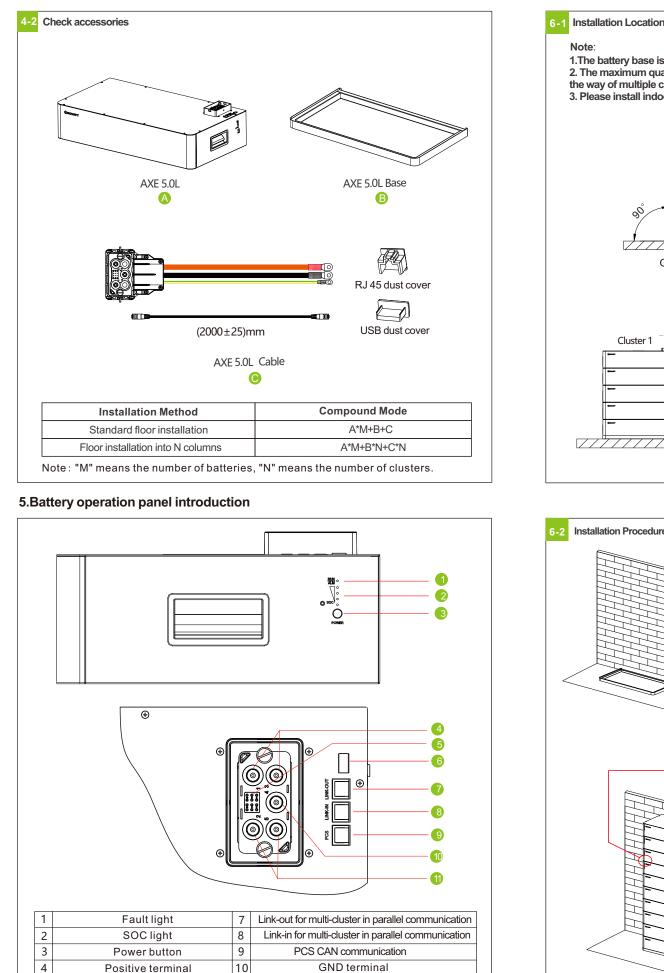


## AXE 5.0L X1



Quick installation Manual X1

6.Floor installation with base



Communication between battery packs

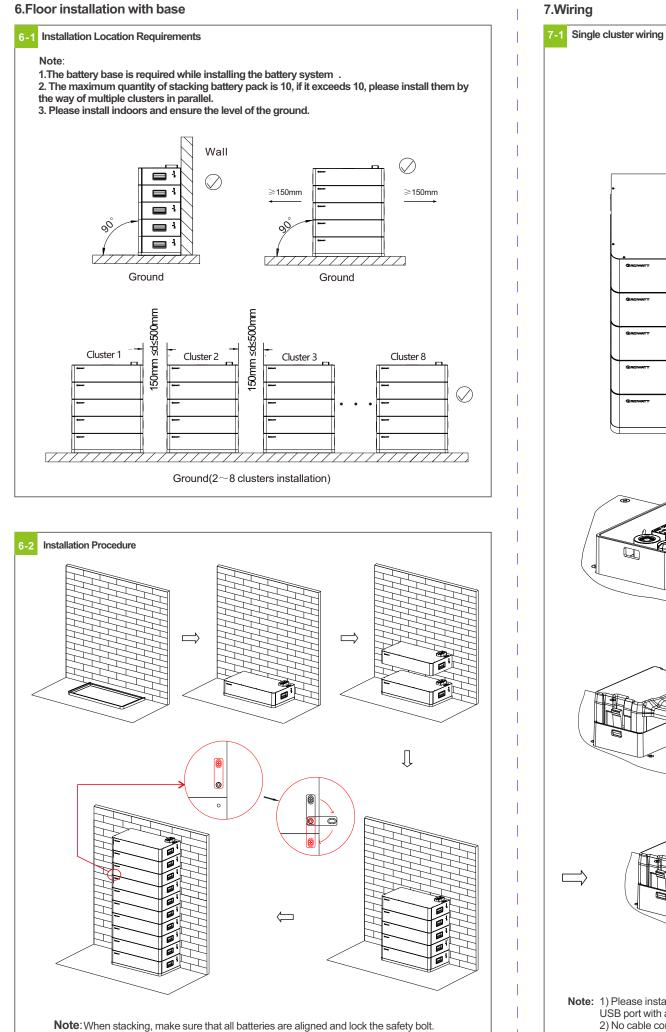
USB interface

of single cluster

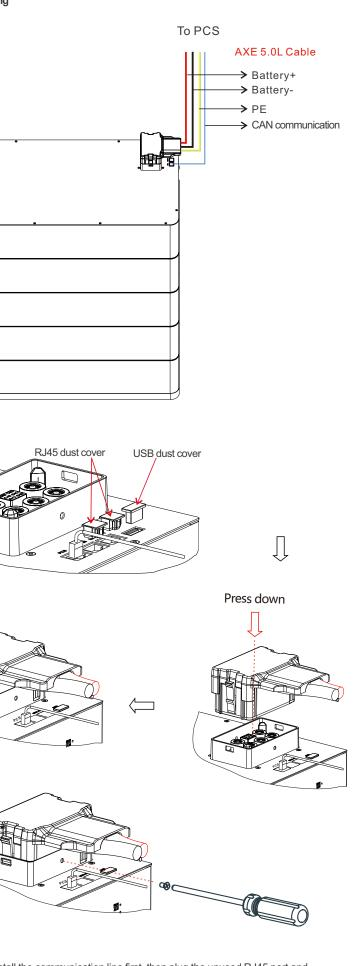
6

11

Negative terminal



3



**Note:** 1) Please install the communication line first, then plug the unused RJ45 port and USB port with a dust cover, and finally install the power line. 2) No cable connection required between battery packs in a single battery cluster.